

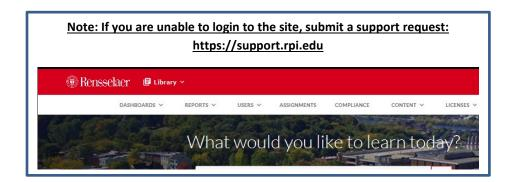
Rensselaer Manufacturing and Protyping Lab Safety Orientation in Percipio

Login and Completion Instructions

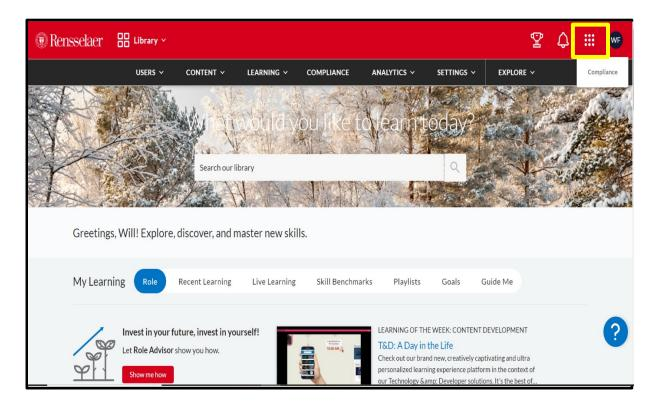
Step #1: Go to https://rpi.percipio.com (Also available from RPI Info page)

Use your RCS credentials and DUO App to login through the "single sign on" feature of Percipio.





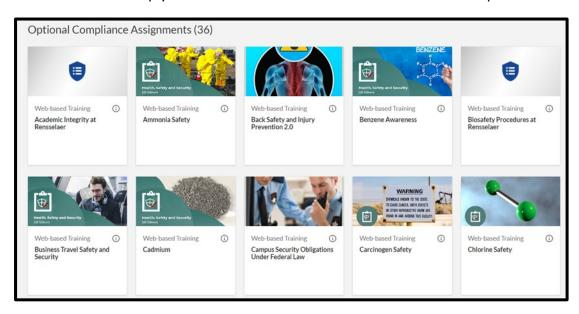
<u>Step #2:</u> Once you are logged into *Percipio*, select the "Compliance" app from the dotted grid in the right hand corner of your screen



<u>Step #3:</u> You are now in Percipio Compliance. You will most likely see two carousels. The top carousel contains compliance courses that are "assigned" to you and require completion. You should see the "Rensselaer Manufacturing and Prototyping Laboratories-Safety Orientation-4.0" listed here.

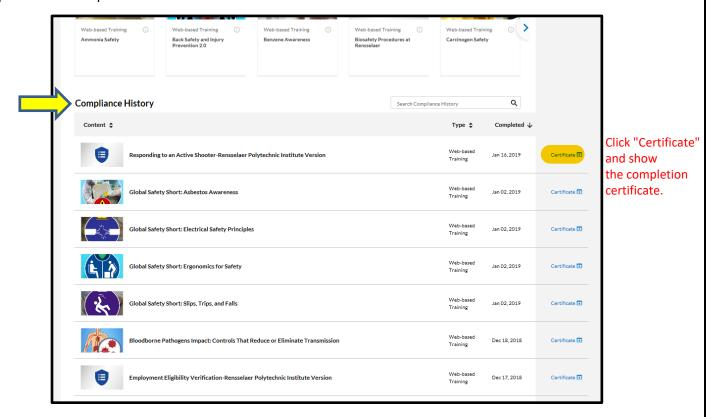


<u>Step #4:</u> If you don't see the module there, don't panic! The bottom carousel (**Optional Compliance Assignments**) contains compliance courses that **may be required of you based on your specific work on campus.** Scroll down the carousel to find "*Rensselaer Manufacturing and Prototyping Laboratories-Safety Orientation-4.0*" module and simply launch it from there. The modules are listed in alphabetical order.





<u>Step #5:</u> If you do not find your course in either carousel, check your "Training History" which is accessed from the drop down menu from your name in the top right hand corner of the page-you may have already completed the compliance course and not need to retake it at this time.



Note: If you experience any performance issues with the content, such as browser irregularities, content that will not launch, audio problems, etc. you should utilize the "Help" function which can be accessed at the bottom of the screen.

